Development of a Mini-PEMS with High HC Capacity

11th Annual International PEMS Conference Riverside, CA

March 17 – 18, 2022

Scott A. Miers, Associate Professor Brian J. Eggart, Research Engineer





The Starting Point


- Michigan Tech began in-use emissions testing in 2009, at the SAE Clean Snowmobile Challenge
- In 2018, Michigan Tech was contracted to develop a procedure for conducting in-use emissions testing of snowmobiles, for the European Commission - Joint Research Center in Italy
- A pull-behind sleigh was used to measure in-use emissions of four snowmobiles







On-Snow PEMS Testing: Emissions Sleigh*



Why Did Michigan Tech Develop a Mini-PEMS?

- The pull-behind sleigh impacted the vehicle operation
 - Complete pull-behind system is approximately 360 lbs
 - Deteriorated handling (speed and terrain) with limited operational environment (groomed trail use)
 - Increased fuel consumption (added weight and drag) → increased emissions (higher power consumption)
- Current, compact solutions (Mini-PEMS) had at least one of the following issues:
 - Limited measurement range or no measurement of total hydrocarbons (THC)
 - Inconsistent test-to-test results
- Michigan Tech decided to build a Mini-PEMS that easily installed on snowmobiles for in-use emissions testing, provided five-gas analysis with high hydrocarbon measurement capability, and produced consistent and repeatable results
 - Additionally, it was designed to be an excellent fit for other small vehicles such as:
 - On and off-highway motorcycles, ATV/UTV's, and small watercraft

Note: This device was not initially intended to be a replacement for a laboratory-grade emissions analyzer.





Gen1 Mini-PEMS: General Specifications

- Compact, Portable, Self Contained, Weather proof
 - Ready-to-run weight: <u>44 lbs</u>
 - Approximate outside dimensions: 19" W x 16" D x 10" H
 - <u>1.5+ hour run time</u> on a single battery charge
- Measurement Technology, Ranges and Response Time:
 - NDIR: CO₂ (0-20%), CO (0-10%), THC (0-<u>120,000ppmC1</u>)
 - Chemical Cell: O₂ (0-25%), NO_x (0-5,000ppm)
 - Measurement response time (T₉₀): ~1 second
- Heated sample path
 - Improves total hydrocarbon measurement accuracy and repeatability







Gen1 Mini-PEMS: Data Acquisition and Fuel Measurement


- Multi-channel CAN Logger
 - Records emissions bench data at a rate up to 4 Hz
 - Records GPS latitude, longitude, and speed
 - Records micro-controller data
 - Ambient temperature, pressure, relative humidity
 - Sample gas temperature and relative humidity
 - Enclosure box temperature, pressure, relative humidity, and VOC's (leak detect)
 - Records CAN data stream from OEM ECU
 - Fuel flow, torque, and engine speed (if available)
 - Single file output for ease of data processing
- Fuel measurement system
 - Lightweight and low power consumption
 - Ultrasonic sensors utilized for minimal impact to factory fuel system








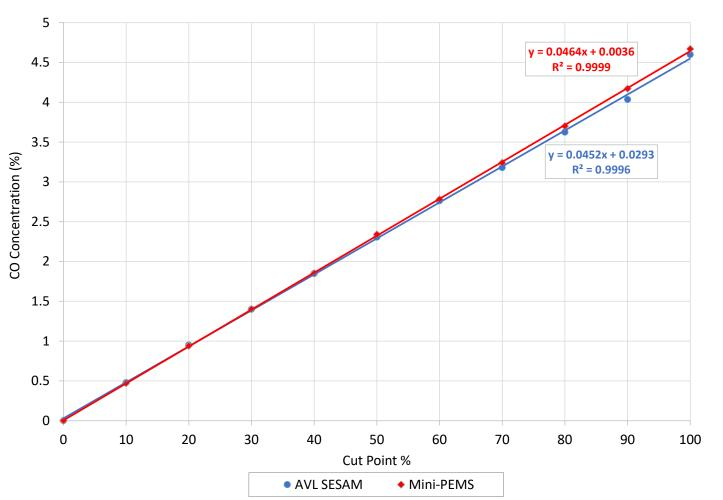
Michigan Tech Mini-PEMS: Gen1







Calibration Result – CO Span Gas

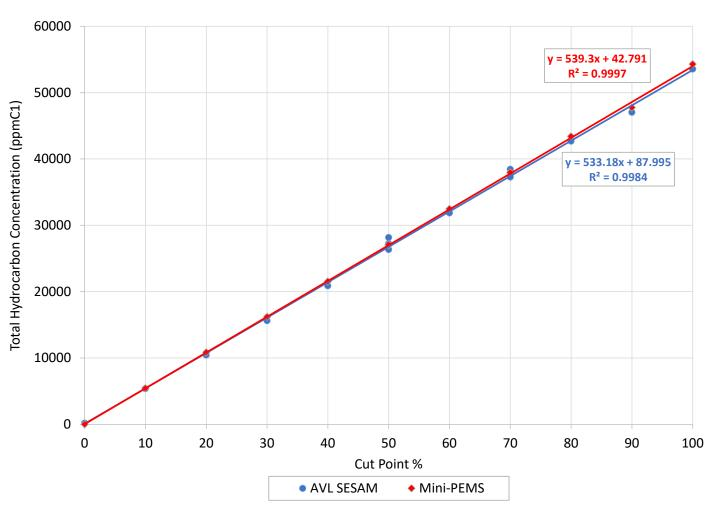


- CO certification span gas was supplied at 11 different concentrations to the Mini-PEMS as well as to an AVL SESAM (laboratory-grade) emissions analyzer
- The maximum CO gas concentration was ~4.5%
- The calibration was nearly linear for both benches with R² exceeding 0.999
- The relative error between the two measurement systems was less than 3.5%





Calibration Result – Propane Span Gas



- Propane certification span gas was supplied at varying concentrations to the Mini-PEMS as well as to an AVL SESAM (laboratory-grade) emissions analyzer
- The maximum gas concentration was ~54,000ppmC₁
- The calibration was nearly linear for both benches with R² exceeding 0.998
- The relative error between the two measurement systems was less than 4.0%





On-Snow Validation

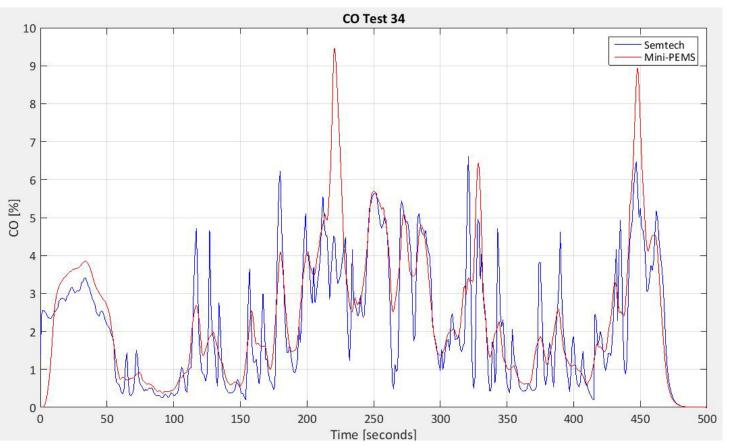
- Pull-behind sleigh was used to collect emissions
- Gen1 Mini-PEMS was also installed to simultaneously sample emissions
- Vehicles included a 600cc two-stroke and 998cc four-stroke snowmobile







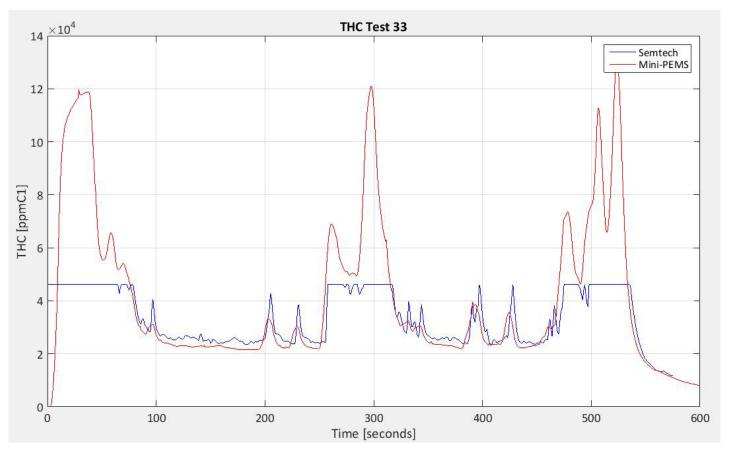
On-Snow Four-stroke Testing Results: CO



- Four-stroke snowmobile
- On-snow emissions comparison using Semtech-DS emissions analyzer (sleigh) and Mini-PEMS
- Very good dynamic response from Mini-PEMS
- Test Averages:
 - Semtech: 1.87%
 - Mini-PEMS: 1.89%
 - A difference of 0.02%!



On-Snow Two-stroke Testing Results: THC




- Two-stroke snowmobile
- On-snow emissions comparison using Semtech-DS emissions analyzer (sleigh) and Mini-PEMS
- Very good dynamic response from Mini-PEMS
- Significantly better peak measurements with Mini-PEMS
 - Maximum measurement range for Semtech-DS is ~46,000 ppmC₁
- Test Averages:
 - Semtech: 34,121 ppmC₁
 - Mini-PEMS: 36,410 ppmC₁
 - An increase of 6.7% for Mini-PEMS





Michigan Tech Mini-PEMS: Gen2

- Gen1 was a success
 - Met the weight target
 - Exceeded measurement accuracy and repeatability targets
 - Generated interest in building Gen2...compliance verification?
- The goals for Gen2 are:
 - Be lighter than Gen1
 - Target weight = <u>25 lbs</u>
 - Measure <u>non-methane hydrocarbons</u>
 - In addition to CO₂, CO, THC, O₂, & NO_x
 - Easily "mount" on and interface with a variety of vehicles
 - Snowmobiles
 - ATV's/UTV's
 - Watercraft
 - On and off highway motorcycles





Thank you!

Contact Information

Scott A. Miers, Associate Professor

1400 Townsend Drive Houghton, MI 49931 Office: (906) 487-2709 Cell: (630) 310-0958 Email: <u>samiers@mtu.edu</u>

Brian J. Eggart, Research Engineer

32199 Airpark Blvd Calumet, MI 49913 Office: (906) 487-2591 Cell: (906) 370-9522 Email: <u>bjeggart@mtu.edu</u>







Supplemental Slides:





Michigan Tech On-Snow PEMS Testing: Emissions Sleigh

- Weight: 366lb (166 kg) w/ 1/2 tank of fuel
- Sensors Inc. SEMTECH 5-gas emissions analyzer
 - CO₂ (0-20%)
 - CO (0-8%)
 - HC (0-13,333ppmC₃)
 - O₂ (0-25%)
 - NO_x (0-3,000ppm)
- Run Time 30+ minutes
- Fully controlled and conditioned sample path
- Re-Sol custom fuel system



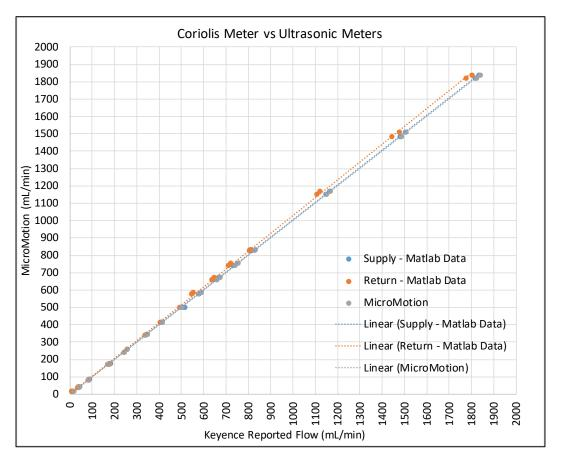


Fuel Flow Calibration and Data Comparison

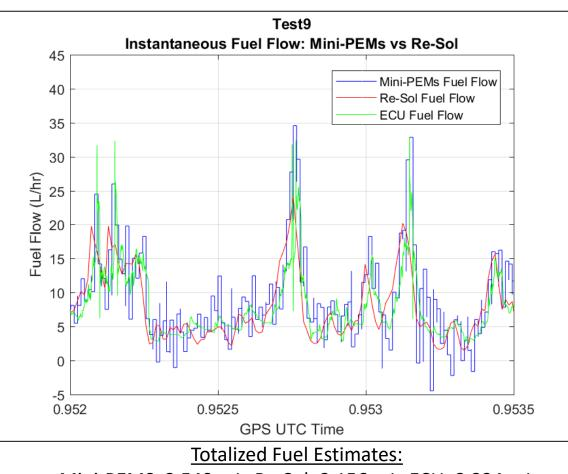
Calibration using MicroMotion Coriolis flow meter

Data comparison with Pierburg PLU126 flow meter &

production ECU



Typical range: 25 to 1,700 mL/min (+/- 5% above 40 mL/min)



Mini-PEMS: 2,540 mL, Re-Sol: 2,156 mL, ECU: 2,224 mL



